Building a 2005 hybrid Brazilian input-output database

Rômulo N. Ely^a, Carolina Grottera^a, Mariana W. de Abreu^a and William Wills^a

^a Energy Planning Program, Graduate School of Engineering, Universidade Federal do Rio de Janeiro, Centro de Tecnologia, Bloco C, Sala 211 Cidade Universitaria 21941-972 Ilha do Fundao, Rio de Janeiro, RJ, Brazil

Corresponding author: romulo@ppe.ufrj.br

Abstract: This study intends to present a methodology for augmenting the Brazilian Supply-Use Table (SUT) from '56 industries and 110 products' to '91 industries and 126 products'. The idea behind this disaggregation effort is to reach a more suitable table in terms of Green House Gases (GHG) emission to enable future climate change impact assessment. From this expanded SUT version we have estimated a couple of other Input-Output Tables (IOT). While the first one contains 91 industries, the second one is more compact, containing only 49, in which we have applied a hybridization process – computing not only the monetary units but also a set of goods and services flows in physical terms. The results show that our estimated database, when compared to the original data source, is consistent in terms of Gross Domestic Product (GDP), total output of industries in physical units and total labour force by industry. It demonstrates that this study can be a valuable guideline for other researchers who seek to build a similar database or even to replicate this methodology for another region and for other purpose beyond the climate change issue.

Keywords—Hybrid Input-Output table, Supply-Use table, Computational General Equilibrium model, Energy, Brazil.

Acknowledgments

This study was undertaken for the CLIMA project, which is part of the International Climate Initiative. The Federal Ministry for the Environment, Nature Conservation and Nuclear Safety supports this initiative on the basis of a decision adopted by the German Bundestag, and the project has been carried out in cooperation with Federal German Environment Agency. This study was also undertaken for the IES-Brasil project, which was forty percent supported by the Children's Investment Fund Foundation (CIFF) and sixty percent by institutions with interest in the objectives of the project. We would also like to thank AGROICONE (Marcelo Moreira and Leila Harfuch) that helped us providing detailed agricultural data for the hybridization process and Prof. Marcelo Pereira da Cunha from UNICAMP (State University of Campinas) for his contribution in the early stage of this work.

1) Introduction

Many studies have been seeking to assess the negative environmental impacts associated with economic activities. Greenhouse Gases (GHG) pursue a strong linkage with energy industries and land-use changes and are included in the most studied gases in terms of global environmental impacts. Therefore, many studies have been applying a bottom-up approach for capturing the energy consumption, land-use changes and industrial processes in order to evaluate GHG emissions from these different economic activities.

This is the case of the CLIMA (Integrated Modeling of the Land Use, Water and Energy Nexus of Brazilian Biofuels Expansion under Climate Change) and IES-Brasil (Social and Economic Implications: GHG Mitigation Scenarios 2030/2050) projects. The former project aims to inform policymakers and stakeholders on the potential biofuels expansion scenarios in Brazil under climate change until 2030 in order to mitigate adverse impacts on water resources, land use, and food security while promoting sustainable production of biofuels to mitigate GHG emissions. The latter aims to generate medium and long-term GHG emissions scenarios for Brazil, via a participative process involving the government, the private sector, academia and civil society. Both are implemented through a multi-institutional modeling effort that integrates basin-scale water resources assessment, land-use change and economy-wide modeling of socioeconomic and GHG impacts due to biofuels use and climate policy scenarios, respectively.

The quantitative analysis is supported by a stakeholder-process that aims to integrate expert knowledge into the analysis and facilitate dissemination of project findings for policy designing and sustainability initiatives. For achieving such goals, the Computational General Equilibrium (CGE) model, IMACLIM-S BR (Wills and Lefevre, 2012, Wills, 2013) will be coupled with a set of bottom-up models, as the Brazilian Land Use Model, BLUM (Nassar et al., 2011), MESSAGE (Model for Energy Supply Strategy Alternatives and their General Environmental Impact), LEAP (Long range Energy Alternatives Planning System), and other bottom-up analyses for transport, industrial, waste, among others. Thus, the input-output table (IOT) used by IMACLIM-S BR should be expanded in order to allow a more detailed assessment on the effects of a biofuels expansion on other agricultural goods production and prices, on food security and finally, on other economic sectors structural changes due to modeling different climate change scenarios for Brazil.

The debate around energy-economy started a few decades ago (Hogan and Manne, 1977), and has gained significant importance in the last decade due to a new problem faced by humanity, the climate change issue – see Bohringer (1998), Bohringer and Rutherford (2008), Bohringer and Rutherford (2009), Hourcade et al. (2006), Sue Wing (2004), Sue Wing (2008), among others. In order to assess the economic impacts from a climate policy, and because energy generation and consumption is very

relevant in overall GHG emissions, it became very important to develop models that can combine this two different fields.

Historically, we can identify two "tribes" of E3¹ modeling to analyze energy and environment policies. On the one hand, bottom-up models can precisely describe the competition of technologies both in the demand and supply sides based on expert data and enable to project possible radically different technology future with significantly different impacts on the environment. The challenge is that energy models are generally very technologically detailed, in a bottom-up framework, while a top-down, general equilibrium model is required to analyze the economy-wide impacts of climate policies (Ghersi and Hourcade, 2006).

Although bottom-up models are highly sensitive from the technology point of view, the limitation of "conventional bottom-up" models is the poor macro and micro economic realism - a weakness in capturing: indirect economic, environmental and social effects between the industries (between a specific or many regions considered in the analysis) and to assess consumer and producer's behaviors in response to product's price changes.

Both issues are well covered by IO and CGE models, respectively. They have limitations to incorporate technological changes, being less sensitive to technological aspects. Such weaknesses can also affect their GHG emission estimations.

An "ideal model" should incorporate both qualities, inherent in both types of models. Figure 1 demonstrates it graphically, placing the models inside a three-dimensional space that is formed by "Microeconomic realism", "Macroeconomic completeness" and "Technological explicitness" (x, y and z, as the respective axis).

In order to build a model as similar as possible to this idea represented in the Figure 1, as aforementioned, we have developed an expanded hybrid IO Brazilian database for 2005 to be used by the CGE model IMACLIM-S BR. To reach such goal, we have first expanded the official 'Uses and Resources' Brazilian table from '56 industries and 110 products' to '97 industries and 125 products'. Our aim was to build a more suitable database, enabling relevant industries to be analyzed from the GHG emissions perspective.

In the next section we show the methodology applied for building such database. We start describing the database that we have used. Hereafter, we demonstrate the process to expand such database to a more disaggregated table, the recipe for transforming it in a sector-by-sector IOT, and then the logical behind its aggregation in a more compact table (unfortunately this aggregation was done due to the laborious downstream hybridization process and the hard task that treating a disaggregated IO

¹ Energy-Environment-Economy

database becomes in terms of CGE models). Lastly, we present the hybridization process. The section three, four and five are 'Results', 'Discussion' and 'Conclusion', respectively.

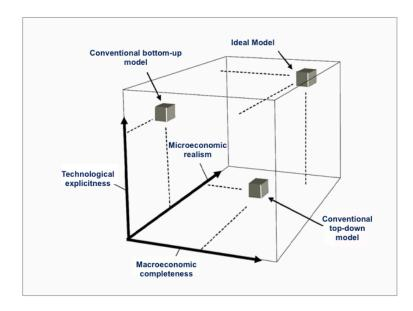


Figure 1 - Three-dimensional assessment of energy-economy models Source: Hourcade et al. (2006)

2) Methodology

The Brazilian 'Uses and Resources' table is estimated by the Brazilian Institute of Geography and Statistics (IBGE), and it is available for download. Unfortunately, IBGE only provides this kind of data in purchaser's price. Instead of using it as a base for obtaining a Supply-Use table (SUT) in basic price - including its set of 'margins' and 'taxes on products' tables – we have decided to obtain these data from NEREUS, which also presents the methodology for estimation from the IBGE's tables (Guilhoto and Sesso Filho, 2005, Guilhoto and Sesso Filho, 2010).

IOT and SUT represent the flows of goods and services between economic agents (industries, households, government and etc.) in an economic system. The logical behind the models is that both the input and the output are similarly represented in the tables. The first one represents what and how much the firms consume for producing something. The second one details for whom and how much the firms have sold the amount of their goods and/or services produced. The inputs are the columns while the outputs are the rows.

The following equations summarize the basic structure of these tables.

$$IOT = \begin{pmatrix} C_{i,i} & y_{i,n} \\ v_{m,i} & - \end{pmatrix}$$
(1)

$$SUT = \begin{pmatrix} - & V_{i,p} & - \\ U_{p,i} & - & y_{p,n} \\ v_{m,i} & - & - \end{pmatrix}$$
(2)

 L_i = Labour Force's Satellite Account (3)

where $C_{i,i}$ is Intermediate Consume matrix of industry by industry (*i*,*i*), $y_{i,n}$ is the Final Demand matrix of i by n, which n representing the number of y components, $y_{p,n}$ is the Final Demand matrix of product (p) by n, $v_{m,i}$ is the Value Added matrix of m (v parts) by i, $V_{i,p}$ is the Production matrix of *i* by *p*, $U_{p,i}$ is the Use matrix of *p* by *i*, $y_{p,n}$ is the Final Demand matrix of *p* by *n* and L_i is the Labour Force's Satellite Account vector.

The Final Demand (y) - usually partitioned by household, government, gross fixed capital formation, change in inventories and exports – is the demand of goods and services not for producing something, at least in the place where it was produced².

Value Added (v) is the matrix that represents the labour remuneration, profits, capital, margins, taxes, imports and so on. We also include a vector – Equation 3 - detailing the employment that each sector employs (L) - we call this kind of physical data - not internalized in the matrix, however, linked with IOTs (or SUTs) – as the satellite account.

The following equations represent the basic relationship between rows and columns - inputs and outputs. The balancing constrains show that the sum over rows elements must be equal to the sum over columns elements. Equation 4 is related to IOTs while Equation 5 and 6, SUTs.

$$\overline{(1^{\gamma t}\boldsymbol{\mathcal{C}}+1^{\alpha t}\boldsymbol{\mathcal{\nu}})}-\overline{(\boldsymbol{\mathcal{C}}1^{\gamma}+\boldsymbol{\mathcal{y}}1^{\theta})^{t}}=\vec{0}$$
(4)

$$\overbrace{(1^{\beta t}\boldsymbol{U}+1^{\alpha t}\boldsymbol{\nu})}^{z_i} - \overbrace{(\boldsymbol{V}1^{\beta})^t}^{x_i} = \overrightarrow{0}$$
(5)

 Z_i

$$\overbrace{(1^{\gamma t} \mathbf{V})}^{z_p} - \overbrace{(\mathbf{U} 1^{\beta} + \mathbf{y} 1^{\theta})^t}^{x_p} = \vec{0}$$
(6)

² Beyond the domestic border, these goods and services of the exports column vector can be used as an input by another industry

where z_i is the vector of total gross input of industries, x_i is the vector of total gross output of industries, z_p is the vector of total gross input of products, x_p is the vector of total gross output of products, γ is the number of industries, β is the number of products, α is the number of v elements, θ is the number of y elements, t denotes transposition and 1^{γ} , 1^{β} , 1^{α} and 1^{θ} are the γ , β , α and θ vectors with one - e.g.: $(1, 1, ..., 1)_{v \text{ elements}}$

The IBGE's tables are available at different aggregation's levels: '12 industries and products', '42 industries and 80 products' and '56 industries and 110 products'. For this study we have used the last two, especially the latter one – the most disaggregated one – which we have called as "mother" table. A list with the 56 industries and 110 products is in the Appendix I and Appendix II, respectively. We have used the 42 industries table for supporting our disaggregation procedure in the second stage of the study. The reason for that is further explained in section 2.12.

The Figure 2 details the main four steps of the study. The first one, as mentioned before, is to obtain our original database – 2005 Brazilian SUT at basic prices – our mother table. The second represents our disaggregation step – which output is a more disaggregated SUT with 91 industries and 126 products. This is our "daughter" table.

In the step three, we transform our daughter table (a SUT) in an IOT. In fact, this is just a way to prepare such database for the next stage, the hybridization step, which outcomes the "granddaughter" table. It contains both financial and physical flows with its respective basic prices of most of the industries appraised. The steps two and four are the most time consuming of them.

The layers behind U, y and C tables - presented in all of the steps in the Figure 2 – are the imports, margins and taxes on products, estimated for all of the tables. Note that only the granddaughter table has eight layers, while the remaining have just seven. This is because we have estimated "specific margins" for the latter one. This type of margin is related to the existence of price differentiation in respect of consumers (e.g.: electricity can be cheaper for "manufacturing of steel and steel alloys" than for households). The other layers – margins and taxes on products (transport margins, trade margins, Imports Taxes, ICMS, IPI, Other Indirect Taxes) – are the same for all of the tables.

2.1) "Daughter" table's estimation

The biggest challenge in this step is to disaggregate the new industries and then balance the table. For the first task, firstly it is necessary to verify where the industries that we decided to disaggregate are originally (mother table) allocated. Secondly, how much its financial output was in 2005 (building our V matrix). As soon as these data are acquired, the "production recipe" and the output vector of these products can be estimated (building our U matrix: the production recipe and the output). Balancing

the table is necessary because these procedures can modify the total inputs and total outputs of the table. Therefore, both an analytical and a numerical procedure have to be applied in order to optimize the SUT (or IOT) objective function.

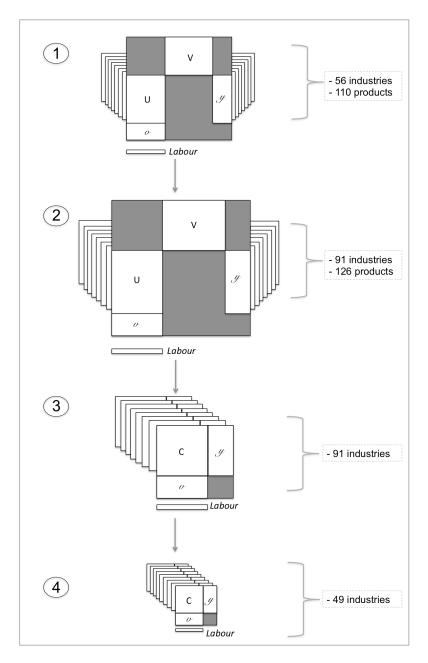


Figure 2 - Dataset estimation steps

2.1.1) Identifying "new" Industries and Products for our database

It is possible to verify in the Figure 4 (Appendix I) that 10 of the 56 industries were disaggregated in a set of new 44 industries. Biodiesel was an exception since it was not accounted in 2005. Then we had to estimate a new sector, assuming its hypothetical production for this year. This was implemented because such database was built for supplying a CGE model, especially for modeling Brazilian long-term climate change scenarios. Biodiesel production is a reality nowadays, so we decided to estimate this new sector to obtain a smooth adaptation during the next years by the CGE model.

The same decision was made for estimating the biodiesel product. However, comparing with industries, a smaller number of products had to be disaggregated. Despite the fact that 'forestry and silviculture' were put together -110 of them were already accounted in the mother table. The Figure 4 in the Appendix II, shows that 10 products were disaggregated in 23 products.

2.1.2) Building our V matrix

The V matrix shows the output value of product p, produced by the industry i, showing how industries produce commodities (Miller and Blair, 2009). As soon as the sectors (that we have decided to estimate) are determined, the next step is to obtain the production value of each one. To this aim, we adopted different sources and assumptions. They can be verified in the Table 1.

Class of Industries/Products	Daughter`s table industry position	Source(s)/Assumption(s)
Forestry and Silviculture	1 - 6	SIDRA (2014)
Sugar cane	7	V matrix ("Mother table")
Soy grain	8	V matrix ("Mother table")
Grazing and Fishing	10-13	V matrix ("Mother table")
Crude Oil and Natural Gas	14 and 15	SIDRA (2014)
Mineral Coal	18	V matrix ("Mother table")
Food and Beverages	19-25	42x80 IBGE's table, V matrix ("Mother
		table") and SIDRA (2014)
Gasohol and Diesel B	34 and 35	Fuels blending
Biodiesel	37	5% of Diesel B (B5)
Fertilizers	42	SIDRA (2014)
Ceramic, Glass and Lime	48-50	SIDRA (2014)
Electricity	66	Ramos (2014)
Transport	70-77	V matrix ("Mother table") and IBGE (2005)

Table 1 - Sources and/or assumptions for estimating "new" industries output values in the V matrix

As it is shown in the Table 1, IBGE produces most of the data that we need to build such table.

The only case that we have used another source to complement SIDRA (2014) was to obtain data for "Food and Beverages" class of industries/products, which appraises "Cattle and other meats", "Pork meat", "Chicken and other bird meat", "Sugar", "Soil oil" and "Dairy". The use of "42x80 IBGE's table" was due to the fact that it is not just a simple aggregation of "56x110 IBGE's table" - there are

industries more disaggregated in such table. "Food and Beverages" class of industries is one that is presented in a more disaggregated way. Such values can also be extracted in the V matrix (mother table) that was also used for obtaining data for a great part of the industries that we decided to disaggregate.

Regarding 'Transport' class of industries/products: the V matrix from the mother table shows transport services products disaggregated in freight and passengers. Thus, we have complemented this information with data from IBGE (2005). This was crucial to estimate output values of the eight sectors related to transport.

Gasohol and Diesel B are a blending of Gasoline with Alcohol (anhydrous) and Diesel with Biodiesel, respectively. We have estimated the latter one considering that it must be 5% in physical units of Diesel B in 2005. We call this mixture in Brazil as B5. We have estimated electricity based in Ramos (2014).

After these data were obtained, we have subtracted each one of them from its respective original sector (from the mother table) - obtaining "Other agriculture sectors", "Other mineral and ores", "Other foods and beverages", "Other chemical products", "Gas, water, sewerage and drainage services" and "Rest of transport, storage and postal services".

2.1.3) Building our U matrix: the "production recipe" and the output

The estimation of the production recipe and the output vector perhaps is the hardest task of the new industry estimation (or industry disaggregation) steps. The production recipe - or the technical coefficients - is the way that an industry produces something. It is the account of flows of goods, services and/or production factors consumed during the production process. From the SUT perspective, it consists in a column vector of U and v, related to a specific industry (*i*). The output vector is the vector related to a product - or a set of product (p) sold to the market, which means how much of this p each i and y parts consume during the assessed year.

We have applied different procedures to estimate these couple of vectors (production recipe and output) for each one of the new identified industries. For the 'Forestry and Silviculture' family sectors, Fertilizers, Ceramic, Glass and Lime, the procedure was the same. We have used a similar methodology applied in Malik et al. (2014) and Santos et al. (2015), which consists at identifying an isolated sector from another region (a distinct SUT – or IOT – database) and replicating its production recipe and output vector to the region that we want to assess. It is necessary to build concordance matrices for that – a binary matrix, in which i is the industry from one region while j is from another region – responsible to link the "foreigner" and the "domestic" SUT (or IOT). However, we have used imports and exports data extracted from the Brazilian system of analysis of foreign trade information

(AliceWeb). Also, for some elements of v matrix, we decided to apply a pro-rate function instead of replicating the foreigner \mathbf{v} inputs.

Australian SUT was the "foreigner" country-model in the case of 'Forestry and Silviculture' class of sectors. We used "Forestry", "Softwood" and "Hardwood" industries as a base to estimate the Brazilian production recipe of these industries. Pro-rate function was also applied, using the values in **V** matrix as a proxy vector. The industry "Chemical Fertilizers" from the same country was used for estimating the Fertilizers production recipe and output vector. In the case of Ceramic, Glass and Lime industries estimation, we have used sectors from UK region, which are: "Manufacture of ceramic household and ornamental articles", "Manufacture of ceramic sanitary fixtures", "Manufacture of ceramic insulators and insulating fittings", "Manufacture of other technical ceramic products", "Manufacture of ceramic tiles and flags" - for Ceramic; "Manufacture of flat glass", "Manufacture and processing of flat glass", "Manufacture of hollow glass", "Manufacture of glass fibres", "Manufacture of Lime" – for Lime.

The single SUTs (or IOTs) were extracted from Eora, the largest Multi-Regional Input-Output (MRIO) database at the time of writing (Lenzen et al., 2012, Lenzen, 2013). It is available for downloading at: <u>www.worldmrio.com</u>.

For the case of "Sugar cane" and "Soy grain" we based our production recipes and output vector estimation from Cunha (2014), which in a previous study (Cunha, 2011) have used information from Agrianual (2005) to estimate them.

Cunha (2011) also extracted information from BiodieselBR (2010) for the "Biodiesel" production recipe estimation, assuming that the main biodiesel feedstock was soy oil, which in fact represents 80% of its total production. We considered that the output of this industry is totally designated for the "Diesel B" consume, which production recipe is constituted by this product and diesel consumption.

A modification had to be applied for this fuel. We assumed that most part of the diesel is designated to "Diesel B", while the remaining amount is mostly sold to "Freight transport: ship" and "Passenger transport: ship" – as the ships engines are fed by pure diesel, not the B5 mixture.

We have applied the same production recipe estimation methodology for "Gasohol", considering as its inputs only gasoline and anhydrous alcohol. Differently than the "Diesel B" case, the total amount of gasoline is sold to this sector, which replaces the previous gasoline output vector presented in the "mother" table. We have employed a similar change in the case of gasoline product output sales vector, then.

The "42x80 IBGE's table" was useful for building our production recipe and output vector of "Sugar", "Soy oil" and "Dairy". As these sectors were disaggregated in that table, we only had to use concordance tables for adapting it into the daughter's table industries. A similar procedure was applied for estimating "Cattle and other meats", "Pork meats" and "Chicken and other bird meats". We have used the "Slaughtering" industry as a model, applying concordance tables and pro-rate function to estimate the production recipe and output vector of these sectors.

In the case of "Electricity" industry estimation, we have obtained information from Ramos (2014).

The "Mineral coal" estimation was based in Cunha (2014), which verified the main raw-materials related to this activity and reallocated them into the column and raw vectors. The same analytical procedure was applied for estimating "Crude oil", "Natural gas" and the set of living stock and transport sectors – after we have applied pro-rate functions to disaggregate "Crude oil and natural gas", "Grazing and fishing" and "Transport and postal services" industry, respectively. We have used the values of industries estimated in the V matrix as a proxy vector.

Following the same procedure applied in the V matrix estimation, after these steps, we have subtracted each one of them to its respective original industry (column vector – U and v) and product (row vector – U and y).

2.1.4) Balancing the table

The new estimated industries (production recipe and output sales vector) insertion into the matrix likely generates an unbalanced table. Therefore, a numerical approach similar to Malik et al. (2014) was applied in order to retain the table consistent to the Equations 5 and 6. The idea is to scale up the production recipe column vector, keeping not only its structure, as it was applied in Malik et al. (2014), but also the estimated **V** matrix, according to

$$U_{pi} \to U_{pi} \frac{x_i}{z_i} \text{ and } v_{mi} \to v_{mi} \frac{x_i}{z_i}$$
 (7)

Analytical procedures were also applied, achieving then a balanced daughter table. The only missing step for completing its construction is to estimate the margins and taxes matrices, which methodology is further described.

2.1.5) Margins and taxes

Before estimating margins and taxes matrices of the daughter table, we had to alter the trade and transport margins representation with one suitable for our CGE model.

Thus, after modifying the way of representing these vectors in the table, we have implemented a simple methodology to estimate these margins and also tax matrices.

The idea is to apply concordance matrices for replicating the mother margins and taxes matrices into the expanded dimension of the daughter table. After that, we have implemented pro-rate functions and analytical procedures for "spreading" the sum of taxes and margins of each industry previous estimated into the matrix columns.

2.2) Estimating the 91 industries IOT

The procedures for estimating the industry-by-industry IOT ($C_{91,91}$) are summarized by the following equations

$$B_{126,91} = U(\hat{z_{\iota}})^{-1} \tag{8}$$

$$D_{91,126} = V(\widehat{z_p})^{-1} \tag{9}$$

$$y_{91,6} = Dy_{126,6} \tag{10}$$

$$C = (I_{91,91} - DB)^{-1} y_{91,6} \tag{11}$$

This set of equations is based in the "Industry-related assumption" - the standard way of representing the IO model - well covered by the most IO basic literature, as Eurostat (2008) and Miller and Blair (2009).

The margins and taxes matrices estimation were based on concordance matrices from the daughter dimension to this more aggregated version, with 49 industries.

Hereafter we are ready for the next stage, the hybridization step, which the granddaughter table is the output.

2.3) "Granddaughter" table's estimation

Both the aggregation and the rearrangement that we have employed for building the granddaughter table structure can be verified in the Figure 4. In terms of aggregation, we kept the table as most disaggregated as possible from the desirable assessed industries perspective. The hybridization step is

challengeable, since we have to access physical data and to link them with industries that our table is structured.

The hybridization process summarized here was based on the work done to develop the IMACLIM-S BR model (Lefevre, 2012, Wills and Lefevre, 2012, Wills, 2013), which developed a hybrid IOT with 19 industries.

A decision of how many industries to appraise is definitely a decision that has to be based on the physical data availability and all the kind of aggregation issues that aggregation procedures concern – most of them occur when industries with different products in terms of physical units are put together.

The rearrangement is easily verified in Figure 4. We have separated all of them by different segments: "Energetic", "Agroindustry", "Industry and 'Gas, water, sewerage and drainage services", "Transport" and "Services". This new industry placement is to facilitate the classification of industries and the computation of physical data, as each type usually follows the same kind of unit. Table 2 shows the type of unit used to represent each physical flow of one specific industry and the sources accessed for extracting these data. In the "energetic" block, we have used kilotonne of oil equivalent (Ktoe), while industries blocks from "Agroindustry" and "Industry" we have represented by tonne (t). We have typified Freight and passenger transports by t times kilometer (t.km) and passenger (pass) times km, respectively.

The physical good flows must be spread into the granddaughter table. The idea is to compute this flow into the output vector (row vector). Depending on the way that the original values are available in the sources cited by the Table 2, the level of pro-rate functions applied can vary considerable.

For example, the non-energy industries detail level in the Brazilian Energy Balance (MME, 2006) is smaller than the one provided by our granddaughter table, requiring the application of pro-rate functions (or other procedure with the same aim) to spread the values into a higher number of industries that demand the products. However, comparing with industries that the values of physical flows were acquired only in total output - as the case of lime, for example – the level of pro-rate functions requirement is smaller. The output vector, in this case, has to be entirely estimated.

The last column of Table 2 is composed by the basic price sources of each hybridized industry. The reason for going into this more laborious process of hybridization is due to attend our CGE model requirement, which seeks to obtain the most reliable value as possible. To this end, we have multiplied the basic price with the amount of physical flow computed. When the outcome of this operation is higher than the one obtained before this step, we assume that the remaining value is related to some services that were aggregated to the initial estimation. Thus, we have removed and added this value to "other service sectors".

The basic prices that we haven't acquired by any kind of sources - as described in the Table 2- we have estimated according to this equation: $p_{ij} = c_{ij}/q_{ij}$. Then, we have used the estimated c_{ij} divided by the physical flow of the product (q_{ij}) to obtain the basic price (p_{ij}) . For these industries, obviously, no "remaining" values were estimated (removed from its original industries and allocated to "other service sectors").

The last procedure to be mentioned is regarding the specific margin estimation. We have considered price differentiation to natural gas and electricity products, which outcomes in specific margins for the couple of industries that produce these goods. The idea behind this modeling is that the natural gas and electricity are sold to transformation industries for a lower price compared to the other economic agents – see Figure 3.

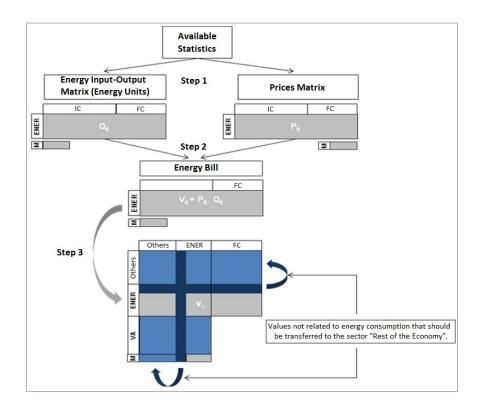


Figure 3 - Hybridization methodology proposed by IMACLIM

The tables are estimated and the next stage of this work is about the results. Then, we are going to compare the tables in order to assess our - already described - estimation procedures.

To this end, we have compared all of them in terms of Gross Domestic Product (GDP) and the original amount of physical data obtained from the sources exposed in the Table 1 and 2. We also compared the L values between the mother and the remaining estimated tables. They must match with the mother table.

Position / Industry	Unit	Source:	
		- quantity	- basic price
1 / Charcoal (forestry and silviculture)	Ktoe	(a)	(b), (c) and (d)
2 / Firewood (forestry and silviculture)	Ktoe	(a)	(a) and (c)
3 / Mineral coal	Ktoe	(a)	(a), (b), (e) and (f)
4 / Crude oil	Ktoe	(a)	(a), (g) and (h)
5 / Natural Gas	Ktoe	(a)	(b)
6 / Alcohol	Ktoe	(a)	(a), (b) and (i)
7 / Biodiesel	Ktoe	(a)	(b)
8 / Gasohol	Ktoe	(a)	(b) and (g)
9 / Diesel B	Ktoe	(a)	(g)
10 / Petroleum refining and coke products	Ktoe	(a)	(b) and (g)
11 / Electricity	Ktoe	(a)	(a)
13 / Sugar cane	t	(j)	(1)
14 / Soy grain	t	(j)	(m)
23 / Sugar	t	(n)	Estimated
24 / Soy oil	t	(n)	Estimated
21 / Mining and Pelletizing	t	(n)	Estimated
23 / Cellulose and paper products	t	(n)	Estimated
25 / Steel	t	(n)	(0)
26 / Non-ferrous metals	t	(n)	Estimated
27 / Cement	t	(n)	Estimated
28 / Ceramic	t	(n)	Estimated
29 / Glass	t	(n)	Estimated
30 / Lime	t	(n)	Estimated
33 / Fertilizers and Pesticides	t	(n)	Estimated
37 / Freight transport: car and truck	t.km	(p) and (q)	Estimated
38 / Freight transport: train	t.km	(p) and (q)	Estimated
39 / Freight transport: airplane	t.km	(p) and (q)	Estimated
40 / Freight transport: ship	t.km	(p) and (q)	Estimated
41 / Passenger transport: car and truck	pass.km	(p) and (q)	Estimated
42 / Passenger transport: train	pass.km	(p) and (q)	Estimated
43 / Passenger transport: airplane	pass.km	(p) and (q)	Estimated
44 / Passenger transport: ship	pass.km	(p) and (q)	Estimated
(a) MME (2006), (g) Petrobr	as (2014)	(m)	Cunha (2014),

	Table 2 - Industries and	l its respective units	quantities and p	orice sources
--	--------------------------	------------------------	------------------	---------------

(a) MME (2006),
(b) ANP (2014),
(c) Uhlig (2008),
(d) Imana (2014),
(e) Junior and Zancan (2006),
(f) AliceWeb,

(g) Petrobras (2014),
(h) Afonso and Castro (2011),
(i) Lima (2011),
(j) IBGE/PAM (2005),
(l) Agrianual (2010),

(m) Cunha (2014),
(n) SIDRA (2014),
(o) Instituto Aço Brasil
(2007),
(p) IBGE (2005)
(q) Alves (2010)

3) Results

Table 3 summarizes the results of the tables estimation. We have focused on the GDP measurement outcomes; total labour force and the consistency between the physical amount of total output products original data and the output of them in the granddaughter table.

Item to be compared		Mother	Daughter	Δ*	IO _{91.91} Daughter	Δ*	Granddaughter	Δ*
GDP	10 ⁶ RŚ	1,842,253	1,842,253	0.00000	1,842,253	0.00000	1,851,371	0.00495
Charcoal (forestry and silviculture)	10 ³ toe	6,449	-,,	-	-	-	6,449	0.00004
Firewood (forestry and silviculture)	10 ³ toe	34,739		-		-	34,739	0.00001
Mineral coal (t)	10 ³ toe	13,814		-		-	13,814	0.00000
Crude oil	10 ³ toe	101,836	-	-		-	101,836	0.00000
Natural Gas	10 ³ toe	22,539	-	-			22,539	0.00000
Alcohol	10 ³ toe	8,387	-			-	8,387	0.00000
Biodiesel	10 ³ toe	644				-	644	0.00000
Gasohol	10 ³ toe	20,058	-	-		-	20,058	0.00000
Diesel B	10 ³ toe	35,175	-				35,175	0.00000
Petroleum refining and coke products	10 ³ toe	134,432					134,432	0.00000
Electricity	10 ³ toe	37,986					37,986	0.00000
Sugar cane (t)	t	422,956,646					422,956,646	0.00000
Soy grain (t)	t	51,182,074		-	-	-	51,182,074	0.00000
Sugar (t)	t	32,526,373	-	-	-	-	32,526,373	0.00000
Soy oil (t)	t	24,718,118	-	-	-	-	24,718,118	0.00000
Mining and Pelletizing (t)	t	471,240,657	-	-	-	-	471,240,657	0.00000
Paper and cellulose (t)	t	18,724,000	-	-	-	-	18,724,000	0.00000
Steel (t)	t	33,010,900	-	-	-	-	33,010,900	0.00000
Non-ferrous metals (t)	t	4,950,000	-	-	-	-	4,950,000	0.00000
Cement (t)	t	38,797,496	-	-	-	-	38,797,496	0.00000
Ceramic (t)	t	135,720,000	-	-	-	-	135,720,000	0.00000
Glass (t)	t	1,178,000	-	-	-	-	1,178,000	0.00000
Lime (t)	t	5,439,122	-	-	-	-	5,439,122	0.00000
Fertilizers and pesticides (t)	t	21,369,735	-	-	-	-	21,369,735	0.00000
Freight transport: car and truck (ton.km)	10 ⁶ t.km	523,213	-	-	-	-	523,213	0.00000
Freight transport: train (ton.km)	10 ⁶ t.km	222,683	-	-	-	-	222,683	0.00000
Freight transport: Airplane (ton.km)	10 ⁶ t.km	1,787	-	-	-	-	1,787	0.00000
Freight transport: Ship (ton.km)	10 ⁶ t.km	143,379	-	-	-	-	143,379	0.00000
Passenger transport: car and truck (pass.km)	10 ⁶ pass.km	1,110,425	-	-	-	-	1,110,425	0.00000
Passenger transport: train (pass.km)	10 ⁶ pass.km	17,671	-	-	-	-	17,671	0.00000
Passenger transport: Airplane (pass.km)	10 ⁶ pass.km	61,027	-	-	-	-	61,027	0.00000
Passenger transport: Ship (pass.km)	10 ⁶ pass.km	695	-	-		-	695	0.00000
L (labour - sattelite account)	workers	90,905,673	90,907,433	0.00002	90,907,433	0.00002	90,907,433	0.00002

Table 3 - Comparisons between the tables: GDP and physical amount of products

```
* \Delta = (x_i^k - x_i^m)/x_i^m,
```

Where:

x₁ "item to be compared", with i = 1, 2, ..., 34; k = Daughter Table, IO_{91,91} Daughter Table and Granddaughter Table; m = Mother Table

4) Discussion

The GDP, total physical output products and total number of labour force are perhaps the main important constraints that these tables can appraise. The consistency condition of the estimated tables with the mother one is definitely sufficient from these variables point of view. Thus, testing whether these constraints are respected or not is an important step to verify if the estimation procedures and the final tables are reliable or not.

All of the items compared in the Table 3 have matched with the mother table. Only the granddaughter GDP and the number of workers in all of the estimated tables have presented a deviation when compared to the original data. However, this deviation is marginal, considering that they appear after the second and fourth decimal houses, respectively – thus, we considered the reliability of these estimated tables positive in terms of GDP, physical output products and total number of labour force.

Assessing the estimation procedures that we have described in the methodology section, it is possible to conclude that other relevant tables constraints are respected in terms of matching with the mother table. As we have detailed in this section of the study, we sought to keep the production recipe and the V values the same. We also have implemented a method that, after any disaggregation procedure keeps the summations of the "new" vectors matching with the original one (the aggregated vector) – both rows and columns. Therefore, total intermediate consume by industries, total value added by industries, total output vector (including intermediate consume and final demand) are the cases that are also consistent when compared with the mother table respective values.

5) Conclusion

This study details a methodology for estimating a more disaggregated Brazilian SUT and IO database for 2005. This disaggregation concerns industries and products that are relevant to measure GHG emission, since our main goal is to feed a CGE model in order to construct Brazilian climate change scenarios for the long-term period.

To this aim, all of the energy, a few of agricultural, transformation and transport services industries were not only put in a high IO detail level into our database – in terms of higher number of industries in monetary units than the original table - but also computed the physical amount of this set of goods and service flows, resulting in a suitable database to be linked with BU models in further studies.

The achieved outcomes were three new tables – daughter, $IO_{91,91}$ daughter and granddaughter table, consistent with the original one – the mother table. The daughter table is a SUT with 91 industries and 126 products, while $IO_{91,91}$ daughter and granddaughter tables are IOTs with 91 and 49 industries, respectively. The last one, granddaughter table, has also data of a set of industries in physical terms: Ktoe ("Energetic" block), t ("Agroindustry" and "Industry and 'Gas, water, sewerage and drainage services" blocks), t.km ("Freight transport" block) and pass.km ("Passenger transport" block).

This study demonstrates that a replication of this methodology to build a similar database for the same purpose can result in a reliable database able to be used by other researchers that can also apply these procedures in a different study, seeking to assess other problems beyond the climate change issue or even to analyze another region. Considering that it is not only suitable for Brazil and the climate change cases, we reckon it can be useful to other researches that are looking for an IO literature able to synthetize the steps necessary for building such kind of database.

References

AFONSO, J. R. & CASTRO, K. P. D. 2011. Carga tributária sobre petróleo no Brasil: evidências e opções. IEPE/CdG - Instituto de Estudos de Política Econômica - Casa das Garças. Available at: http://iepecdg.com.br/uploads/artigos/111101_tributacao_petroleo_v6.pdf.

AGRIANUAL 2005. Anuário Estatístico da Agricultura Brasileira. São Paulo, Brasil: FNP Consultoria e Comércio.

AGRIANUAL 2010. Anuário Estatístico da Agricultura Brasileira. São Paulo, Brasil: FNP Consultoria e Comércio.

ALICEWEB - The System Of Analysis of Foreign Trade Information. Bureau of Foreign Trade, of the Ministry of Development, Industry and Foreign Trade. Brazil. Available at: http://aliceweb.mdic.gov.br.

ALVES, F. J. 2010. Transport Sector: Reference and Low-carbon Scenarios. Brazil Low-carbon Country Case Study. Washington DC, USA: The International Bank for Reconstruction and Development / The World Bank. Available at: http://siteresources.worldbank.org/BRAZILEXTN/Resources/Brazil LowcarbonStudy.pdf.

ANP 2014. Agência Nacional de Petroleo, Gas Natural e Biocombustíveis (Available at: http://www.anp.gov.br/preco/).

BIODIESELBR 2010. Anuário da Indústria de Biodiesel no Brasil 2004 – 2009. Curitiba - PR: Grupo BiodieselBR.

BOHRINGER, C. 1998. The syntesis of Bottom-Up and Top-Down in energy policy modeling. Energy Economics, 20, 233-248.

BOHRINGER, C. & RUTHERFORD, T. F. 2008. Combining Bottom-Up and Top- Down. Energy Economics, 30, 574–596.

BOHRINGER, C. & RUTHERFORD, T. F. 2009. Integrated assessment of energy policies: Decomposing Top-Down and Bottom-Up. Journal of Economic Dynamics & Control, 33, 1648–1661.

CUNHA, M. P. D. 2011. Avaliação socioeconômica e ambiental de rotas de produção de biodiesel no Brasil, baseada em análise de insumo-produto. Doutorado em Planejamento de Sistemas Energéticos, Universidade Estadual de Campinas.

CUNHA, M. P. D. 2014. Apoio técnico-científico ao trabalho de modelagem IMACLIM-S do Centro Clima no que se refere à adequação da matriz insumo-produto (I/O) híbrida para uma melhor representação da realidade da agropecuária brasileira dentro do modelo.

EUROSTAT 2008. Eurostat Manual of Supply, Use and Input-Output Tables. Luxembourg: European Commission.

GHERSI, F. & HOURCADE, J.-C. 2006. Macroeconomic Consistency Issues in E3 Modeling: The Continued Fable of the Elephant and the Rabbit. The Energy Journal, 39-62.

GUILHOTO, J. J. M. & SESSO FILHO, U. 2005. Estimação da Matriz Insumo-Produto a Partir de Dados Preliminares das Contas Nacionais Economia Aplicada. , 9, 277-299.

GUILHOTO, J. J. M. & SESSO FILHO, U. A. 2010. Estimação da Matriz Insumo-Produto Utilizando Dados Preliminares das Contas Nacionais: Aplicação e Análise de Indicadores Econômicos para o Brasil em 2005. . Economia & Tecnologia UFPR/TECPAR, 23, Out./Dez. ISSN 1809-080X.

HOGAN, W. W. & MANNE, A. S. 1977. Energy-Economy Interactions: The Fable of the Elephant and the Rabbit? In: HITCH, C. J. (ed.) Modeling Energy-Economy Interactions: Five Approaches (pp. 247-277). Resources for the Future, Washington D.C., United States.

HOURCADE, J. C., JACCARD, M., BATAILLE, C. & GHERSI, A. F. 2006. Hybrid Modeling: New Answers to Old Challenges Introduction to the Special Issue of The Energy Journal. The Energy Journal, Hybrid Modeling, 1-12.

IBGE 2005. Pesquisa anual de Serviços (PAS). Rio de Janeiro: Instituto Brasileiro de Geografia e Estatística.

IBGE/PAM 2005. Pesquisa Agrícola Municipal (PAM). Available at: http://www.ibge.gov.br: Instituto Brasileiro de Geografia e Estatística (IBGE).

IMANA, C. R. 2014. A tributação na produção do carvão vegetal. Available at: http://www.esaf.fazenda.gov.br/premios/premios-1/i-premio-florestal-brasileiro/trabalhos-premiados/?searchterm=021p: ESAF - Escola de Administração Fazendária / Ministério da Fazenda.

INSTITUTO AÇO BRASIL 2007. Relatório de Sustentabilidade 2007. (Avalable at: http://www.acobrasil.org.br/site/portugues/instituto/quem-somos--introducao.asp).

JUNIOR, A. M. & ZANCAN, F. L. 2006. Carvão mineral Nacional. Ouro Preto: ABCM - Associação Brasileira do Carvão Mineral. Available at: http://www.carvaomineral.com.br/arquivos/carvao mineral nacional.pdf.

LEFEVRE, J. 2012. Building Input-Output tables in physical units and in money value to calibrate hybrid energy economy CGE models: application to the Brazilian economy. 15th Annual Conference on Global Economic Analysis, Geneva.

LENZEN, M., KANEMOTO, K., MORAN, D. & GESCHKE, A. 2012. Mapping the structure of the world economy. Environmental Science & Technology, 46, 8374–8381.

LENZEN, M., MORAN, D., KANEMOTO, K., GESCHKE, A. 2013. Building Eora: A Global Multiregional Input-Output Database at High Country and Sector Reso lution. Economic Systems Research, 25, 20-49.

LIMA, N. C. 2011. A formação dos preços do etanol hidratado no mercado brasileiro de combustíveis. Doutorado em Administração, USP.

MALIK, A., LENZEN, M., ELY, R. N. & DIETZENBACHER, E. 2014. Simulating the impact of new industries on the economy: The case of biorefining in Australia. Ecological Economics, 107, 84-93.

MILLER, R. E. & BLAIR, P. D. 2009. Input–Output Analysis: Foundations and Extensions, Cambridge, Cambridge University Press.

MME 2006. Brazilian Energy Balance 2006—Base Year 2005. Rio de Janeiro: MME (Ministério de Minas e Energia). Available at https://ben.epe.gov.br/BEN2006_default.aspx.

NASSAR, A., HARFUCH, L., MOREIRA, M., BACHION, L., ANTONIAZZI, L. & LIMA, R. 2011. Simulating Land Use and Agriculture Expansion in Brazil: Food, Energy, Agro-industrial and Environmental Impacts. Instituto de Estudos do Comércio e Negociações Internacionais - ICONE. FAPESP Relatório Científico Final São Paulo.

NEREUS. http://www.usp.br/nereus/?fontes=dados-matrizes: Núcleo de Economia Regional e Urbana da USP.

PETROBRAS 2014. Pricing. (Available at: http://www.petrobras.com.br/en/products-and-services/price-composition/).

RAMOS, R. L. O. 2014. RE: National Account Coordinator of IBGE.

SANTOS, V. E. N. D., ELY, R. N., SZKLO, A. S. & MAGRINI, A. 2015. Chemicals, electricity and fuels from biorefineries processing Brazil's sugar cane bagasse: production recipes and minimum selling prices. Renewable and Sustainable Energy Reviews, (Under Review).

SIDRA 2014. Sistema IBGE de recuperação eletrônica. http://www.sidra.ibge.gov.br: Instituto Brasileiro de Geografia e Estatística (IBGE).

SUE WING, I. 2004. Computable General Equilibrium Models and Their Use in Economy-Wide Policy Analysis. Joint Program on the Science & Policy of Global Change. Massachusetts Institute of Technology.

SUE WING, I. 2008. The synthesis of Bottom-Up and Top-Down approaches to climate policy modeling: Electric power technology detail in a social accounting framework. Energy Economics, 30, 547–573.

UHLIG, A. 2008. Lenha e carvão vegetal no Brasil: balanço oferta-demanda e métodos para a estimação do consumo. Doutorado - Programa Interunidades de Pós-Graduação em Energia, USP

WILLS, W. 2013. Modelagem dos efeitos de longo prazo de políticas de mitigação de emissão de gases de efeito estufa na economia do Brasil. DSc., Universidade Federal do Rio de Janeiro.

WILLS, W. & LEFEVRE, J. 2012. The impact of a carbon tax over the Brazilian economy in 2030 - IMACLIM: the hybrid CGE model approach. . ISEE 2012 Conference - Ecological Economics and Rio+20: Challenges and Contributions for a Green Economy. Rio de Janeiro. Greening the Economy - Measuring green growth, 2012.

Appendix I

Mother table	-		Daughter table		Granddaughter table	
Position Sector	Р	osition	Sector	Position Linking to Daughter's table	Sector	Type
1 Agriculture and forestry			Forestry: charcoal	1 1 and 4	Charcoal (forestry and silviculture)	1.1.1
5		$\longrightarrow 2$	Forestry: firewood	1 1 and 4 2 2 and 5 3 18	Firewood (forestry and silviculture)	
	- H-		Forestry: wood	3 18	Mineral coal	
	- H-	→ 4	Silviculture: charcoal	4 14	Crude oil	
	- H-	> 5	Silviculture: firewood	5 15	Natural Gas	
	- H-		Silviculture: wood	6 36 7 37 8 34	Alcohol	Energetic
			Sugar cane	7 37	Biodiesel	
	- H-		Soy grain	8 34	Gasohol	
	_	\rightarrow 9	Other agriculture sectors	9 35	Diesel B	
2 Grazing and fishing	- 1		Beef and other living animals	10 33	Petroleum refining and coke products	
		>11	Live pigs	11 66	Electricity	
		>12	Live birds	12 3 and 6	Wood (forestry and silviculture)	
	_	→13	Fishing and aquaculture	13 7	Sugar cane	
3 Crude oil and natural gas		>14	Crude oil	14 8 15 9	Soy grain	
	_		Natural Gas		Other agriculture sectors	
4 Iron ore		16	Iron ore	16 10 and 20	Catle and other animals and meats	Agroindustry
5 Other minerals and ores			Other minerals and ores	17 11, 12, 13, 21 and 22	Pigs, birds, fish (living, abbatoirs and processed)	
(Part Internet	-	18	Mineral coal Others foods and beverages	18 23 19 24	Sugar	
6 Food and beverages		→19 >19	Others foods and beverages	19 24 20 19 and 25	Soy oil	
		20	Cattle and other meats Pork meat	20 19 and 25 21 16 and 17	Others foods and beverages Mining and Pelletizing	
		21	Chicken and other bird meat	21 16 and 17 22 27, 28 and 29	Textiles	
		\rightarrow 23		22 27, 28 and 29 23 31		
				23 51 24 38, 39, 40, 43, 44, 45 and 46	Cellulose and paper products	
		24	Soy oil	24 58, 59, 40, 45, 44, 45 and 46	Chemical products Steel	
7 Tobacco products	_	23	Dairy Tobacco products	25 52 and 54 26 53	Non-ferrous metals	
8 Textiles		26	Textiles	26 53 27 47	Non-terrous metals Cement	Industry &
9 Clothing		27	Clothing	28 48	Ceramic	'gas, water,
10 Leather and footwear		28	Leather and footwear	28 48 29 49	Glass	sewerage and
10 Leather and rootwear 11 Wood products except furniture		29		30 50	Lime	drainage
11 Wood products except turniture 12 Cellulose and paper products			Wood products except furniture Cellulose and paper products	30 50 31 51	Other non-metallic mineral products	services'
12 Centulose and paper products 13 Newspapers, magazines and electronic publishing		31	Newspapers, magazines and electronic publishing	31 51 32 61, 62, 63 and 64	Transport equipment	1
14 Petroleum refining and coke products			Petroleum refining and coke products	32 61, 62, 63 and 64 33 41 and 42	Fertilizers and Pesticides	1
14 renoicum renning and coke products		24	Gasohol	33 41 and 42 34 67	Gas, water, sewerage and drainage services	1
		> 34	Diesel B	35 68	Construction	
15 Alcohol	_	- 33	Alcohol	35 08 36 26, 30, 32, 55, 56, 57, 58, 59, 60 and 65		
15 Alconor		27	Alcohol NEW	30 20, 50, 52, 55, 50, 57, 58, 59, 60 and 65 37 70	Other industry sectors Freight transport: car and truck	
16 Chemical products		20	Chemical products	38 71	Freight transport: train	
17 Resins and elastomers		39	Resins and elastomers	39 72	Fraight transport: Airplana	
18 Pharmaceutical products			Pharmaceutical products	40 73	Freight transport. Anplanc	
19 Praimaceutical products		40	Pesticides	40 75	Freight transport: An plane Freight transport: Ship Passenger transport: car and truck	Transport
19 Pesticides			Fertilizers	41 74 42 75	Passenger transport: train	-
20 Soaps and detergents					Passenger transport: train	
20 Soaps and detergents		43	Soaps and detergents	43 76 44 77	Passenger transport: Airplane	
21 Inks, varnishes, enamels, lacquers 22 Other chemical products			Inks, varnishes, enamels, lacquers Other chemical products	44 // 45 85 and 89	Passenger transport: Ship Education	
23 Rubber and plastic products		43	Rubber and plastic products	45 85 and 89 46 86 and 90	Health	
24 Cement		40	Cement	40 80 and 90	Finance and insurance	Services
24 Centent			Ceramic	48 81	Property services and hiring	Services
			Glass	49 69, 78, 79, 82, 83, 84, 87, 88 and 91	Other service sectors	
			Lime	4) (0), 70, 79, 02, 03, 04, 07, 00 and 91	oner service sectors	1
25 Other non-metallic mineral products		$\rightarrow 51$	Other non-metallic mineral products			
26 Manufacturing of steel and steel alloys		52	Manufacturing of steel and steel alloys			
27 Non-ferrous metals		53	Non-ferrous metals			
28 Fabricated metal products except machines and equipme	ent	54	Fabricated metal products except machines and equip	Iment		
29 Machines and equipment, including maintenance		55	Machines and equipment, including maintenance	1		
30 Household appliances		56	Household appliances			
31 Office equipment			Office equipment			
32 Electric machines and materials		58	Electric machines and materials			
33 Electronic and communication equipment		59	Electronic and communication equipment			
34 Medical and ontical equipment		60	Medical and optical equipment			
34 Medical and optical equipment 35 Passenger and light utility vehicles		61	Medical and optical equipment Passenger and light utility vehicles	1		
36 Trucks and busses		67	Trucks and busses			
37 Vehicle parts		63	Vehicle parts			
38 Other transport equipment		64	Other transport equipment	1		
39 Furniture and other manufacturing		65	Furniture and other manufacturing			
40 Electricity, gas, water, sewerage and drainage services =			Electricity			
			Gas, water, sewerage and drainage services	1		
41 Construction		68	Construction			
42 Wholesale and retail trade		69	Wholesale and retail trade	1		
43 Transport and postal services		→ 70	Freight transport: car and truck	1		
		→ 71	Freight transport: train	1		
		-> 77	Freight transport: Airplane			
			Freight transport: Ship	1		
			Freight transport: Ship Passenger transport: car and truck			
		$\longrightarrow 75$	Passenger transport: train			
		-> 76	Passenger transport: Airplane			
		→ 77	Passenger transport: Ship			
			Rest of transport, Storage and Postal services			
44 Information services		79	Information services			
45 Finance and insurance			Finance and insurance			
46 Property services and hiring		81	Property services and hiring			
47 Maintenance and repair		82	Maintenance and repair			
48 Hotels and restaurants			Hotels and restaurants			
49 Business services			Business services			
50 Private education		85	Private education	1		
51 Private lealth services		84	Private health services			
51 Private health services 52 Associative services		80	Associative services	1		
52 Associative services 53 Domestic services			Associative services			
55 Domestic services				1		
54 Public education		89	Public education	1		
55 Public health services		90	Public health services	1		
56 Public administration and social security		91	Public administration and social security]		

Figure 4 - The dynamic of sector changes from the "mother-to-daughter" and "daughter-togranddaughter" tables: the link between them

Appendix II

	Mother table Product	Position	Daugther table Product
	Rice in the husk	1	Rice in the husk
2		2	Corn in the husk Wheat grain and other cereals
4	Sugar cane	4	Sugar cane
5	Soy grain Other product growing	5	Soy grain Other product growing
7	Manioc	7	Manioc
	Tobacco leaves		Tobacco leaves
9 10	Cotton Citrus fruit	9 10	Cotton Citrus fruit
11	Coffee	11	Coffee
12	Forestry products	12	Charcoal (forestry and silviculture) Firewod (forestry and silviculture)
		⇒14	Wood (forestry and silviculture)
13	Beef and other live animals	15	Beef and other live animals
14	Milk from cows and other animals Live pigs	10	Milk from cows and other animals Live pigs
16	Live birds	18	Live birds
	Eggs of hens and other birds Fishing and aquaculture	19	Eggs of hens and other birds Fishing and aquaculture
19	Crude oil and natural gas	>21	Crude oil
20	Iron ore	>22	Natural Gas Iron ore
	Coal		Coal
		25	Non-ferrous metallic minerals
	Non-metallic minerals Abbattoirs	26	Non-metallic minerals Abbattoirs
25	Pork meat	28	Pork meat
	Chicken and other bird meat Processed fish	29	Chicken and other bird meat Processed fish
28	Processed fruit	31	Processed fruit
29	Oil, cakes, rind, flour and other raw soy products	32	Oil, cakes, rind, flour and other raw soy products
30 31	Other vegetable oils except corn oil Processed soy oil	33	Other vegetable oils except corn oil Processed soy oil
32	Processed milk	35	Processed milk
33	Milk products Rice and rice products	36 37	Milk products Rice and rice products
35	Wheat flour		Wheat flour
	Manioc flour	39	Manioc flour
	Corn oil manufacturing and other grain preparations Refined sugar	40 41	Corn oil manufacturing and other grain preparations Refined sugar
39	Roast and ground coffee	42	Roast and ground coffee
	Instant coffee Other food products		Instant coffee Other food products
41 42	Other food products Beverages	44 45	Other food products Beverages
43	Tobacco products	46	Tobacco products
44	Cotton ginning Woven fabrics	47	Cotton ginning Woven fabrics
46	Other textile products	49	Other textile products
47	Clothing	50	Clothing
	Leather products except footwear Footwear	51	Leather products except footwear
	Wood products except furniture	53	Footwear Wood products except furniture
51	Cellulose for paper manufacturing	54	Cellulose for paper manufacturing
52	Paper, cardboard and paper products Newspapers, magazines, and electronic publishing		Paper, cardboard and paper products Newspapers, magazines, and electronic publishing
	LPG	57	LPG
55	Automotive petrol	>58	Automotive petrol
20	Gasohol	60	Gasohol Diesel B
	Fuel oil	61	Fuel oil
	Automotive Diesel Oil Other refinery and coke products		Automotive Diesel Oil Other refinery and coke products
60	Alcohol	64	Alcohol (NEW)
		65	Biodiesel
	Inorganic chemicals Organic chemicals		Inorganic chemicals Organic chemicals
63	Resin and elastomer products	68	Resin and elastomer products
64	Pharmaceutic products Pesticides	69	Pharmaceutic products Pesticides
05	r csuciues		Fertilizers
66 67	Soaps and detergents	72	Soaps and detergents Inks, varnishes, enamels, lacquers
	Inks, varnishes, enamels, lacquers Other chemical products	73	Other chemical products
69	Rubber products	75	Rubber products
	Plastic products	76	Plastic products
/1	Cement	>78	Ceremic Ceremic
		→79	Glass
70	Other non-metallic mineral products	$\rightarrow 80$	Lime
	Pig iron and iron alloys	Q1	
73		82	Other non-metallic mineral products Pig iron and iron alloys
73 74	Semi-fabricates, laminates, bar and tubes of steel	82 83	Pig iron and iron alloys Semi-fabricates, laminates, bar and tubes of steel
73 74 75	Semi-fabricates, laminates, bar and tubes of steel Metallurgic non-ferrous metal products	82 83 84	Pig iron and iron alloys Semi-fabricates, laminates, bar and tubes of steel Metallurgic non-ferrous metal products
73 74 75 76 77	Semi-fabricates, laminates, bar and tubes of steel Metallurgic non-ferrous metal products Cast steel Fabricated metal products except machines and equipment	82 83 84 85 86	Pig iron and iron alloys Semi-fabricates, laminates, bar and tubes of steel Metallurgic non-ferrous metal products Cast steel Fabricated metal products except machines and equi
73 74 75 76 77 78	Semi-fabricates, laminates, bar and tubes of steel Metallurgic non-ferrous metal products Cast steel Fabricated metal products except machines and equipment Machines and equipment, including maintenance	82 83 84 85 86 87	Pig iron and iron alloys Semi-fabricates, laminates, bar and tubes of steel Metallurgic non-ferrous metal products Cast steel Fabricated metal products except machines and equi Machines and equipment, including maintenance
73 74 75 76 77 78 79	Semi-fabricates, laminates, bar and tubes of steel Metallurgic non-ferrous metal products Cast steel Fabricated metal products except machines and equipment Machines and equipment, including maintenance Household appliances	82 83 84 85 86 87 88	Pig iron and iron alloys Semi-fabricate, laminates, har and tubes of steel Metallurgic non-ferrous metal products Cast steel Fabricated metal products except machines and equ Machines and equipment, including maintenance Household appliances
73 74 75 76 77 78 79 80 81	Semi-fabricates, laminates, bar and tubes of steel Metallurgic non-ferrous metal products Cast steel Fabricated metal products except machines and equipment Machines and equipment, including maintenance Household appliances Office equipment Electric machines and materials	82 83 84 85 86 87 88 89 90	Pig iron and iron alloys Semi-fabricates, laminates, bar and tubes of steel Metallurgic non-ferrous metal products Cast steel Fabricated metal products except machines and equi Machines and equipment, including maintenance Household appliances Office equipment Electric machines and materials
73 74 75 76 77 78 79 80 81 82	Semi-fabricates, laminates, bar and tubes of steel Metallurgic non-ferrous metal products Cast steel Fabricated metal products except machines and equipment Machines and equipment, including maintenance Household appliances Office equipment Electric machines and materials Electronic and communication equipment	82 83 84 85 86 87 88 89 90 91	Pig iron and iron alloys Semi-fabricates, laminates, bar and tubes of steel Metallurgic non-ferrous metal products Cast steel Fabricated metal products except machines and equi Machines and equipment, including maintenance Household appliances Office equipment Electric machines and materials Electronic and communication equipment
73 74 75 76 77 78 79 80 81 82 83 84	Semi-fabricates, laminates, bar and tubes of steel Metallurgic non-ferrous metal products Cast steel Fabricated metal products except machines and equipment Machines and equipment, including maintenance Household appliances Office equipment Electric machines and materials Electronic and communication equipment Medical and optical equipment Medical and optical equipment	82 83 84 85 86 87 88 89 90 91 91 92 93	Pig iron and iron alloys Semi-fabricates, laminates, bar and tubes of steel Metallurgic non-ferrous metal products Cast steel Fabricated metal products except machines and equ Machines and equipment, including maintenance Household appliances Office equipment Electric machines and materials Electronic and communication equipment Medical and optical equipment Passencer and lisht utility veicles
73 74 75 76 77 78 79 80 81 82 83 84 85	Semi-fabricates, laminates, bar and tubes of steel Metallurgic non-ferrous metal products Cast steel Fabricated metal products except machines and equipment Machines and equipment, including maintenance Household appliances Office equipment Electric machines and materials Electronic and communication equipment Medical and optical equipment Medical and optical equipment Passenger and light utility vejicles Tucks and busses	82 83 84 85 86 87 88 89 90 91 92 93 93 94	Pig iron and iron alloys Semi-fabricates, laminates, bar and tubes of steel Metallurgic non-ferrous metal products Cast steel Fabricated metal products except machines and equ Machines and equipment, including maintenance Household appliances Office equipment and materials Electronsand communication equipment Medical and optical equipment Medical and prical equipment Passenger and light utility vejicles Trucks and busses
73 74 75 76 77 78 79 80 81 82 83 84 85	Semi-fabricates, laminates, bar and tubes of steel Metallurgic non-ferrous metal products Cast steel Fabricated metal products except machines and equipment Machines and equipment, including maintenance Household appliances Office equipment Electric machines and materials Electronic and communication equipment Medical and optical equipment Medical and optical equipment Passenger and light utility vejicles Tucks and busses	82 83 84 85 86 87 88 89 90 91 92 93 94 95	Pig iron and iron alloys Semi-fabricates, laminates, bar and tubes of steel Metallurgic non-ferrous metal products Cast steel Fabricated metal products except machines and equ Machines and equipment, including maintenance Household appliances Office equipment Electric machines and materials Electronic and communication equipment Medical and optical equipment Passenger and light utility vejicles Trucks and busses Vehicle parts
73 74 75 76 77 78 79 80 81 82 83 83 84 85 86 87 88	Semi-fabricates, laminates, bar and tubes of steel Metallurgic non-forrous metal products Cast steel Fabricated metal products except machines and equipment Machines and equipment, including maintenance Household appliances Office equipment Electric machines and materials Electric machines and materials Electric machines and materials Electric machines and materials Electric machines and materials Medical and optical equipment Medical and optical equipment Passenger and light utility vejicles Trucks and busses Vehicle parts Other transport equipment Furniture and other manufacturing	82 83 84 85 86 87 88 90 91 92 93 94 95 96 97	Pig iron and iron alloys Semi-fabricates, laminates, bar and tubes of steel Metallurgic non-ferrous metal products Cast steel Fabricated metal products except machines and equ Machines and equipment, including maintenance Household appliances Office equipment Electric machines and materials Electronic and communication equipment Medical and optical equipment Passenger and light utility vejciles Tracks and busses Vehicle parts Other transport equipment Furniture and other manufacturing
73 74 75 76 77 78 79 80 81 82 83 84 85 86 87 88 88 88 88 88 88 88 88 88 88 88 88	Semi-fabricates, laminates, bar and tubes of steel Metallargic non-ferrous metal products Cast steel Fabricated metal products except machines and equipment Machines and equipment, including maintenance Household appliances Office equipment Electric machines and materials Electronic and communication equipment Medicial and optical equipment Medicial and optical equipment Passenger and light utility vejicles Trucks and busses Vehicle parts Other transport equipment Furniture and other manufacturing Recycield strap	82 83 84 85 86 87 88 89 90 91 92 93 93 94 95 96 97 97 98	Pig iron and iron alloys Semi-fabricates, laminates, bar and tubes of steel Metallurgic non-ferrous metal products Cast steel Fabricated metal products except machines and equ Machines and equipment, including maintenance Household appliances Office equipment Electric machines and materials Electronic and communication equipment Electronic and communication equipment Passenger and high entities Passenger and high entities Process and bassen Vehicle parts Other transport equipment Furniture and other manufacturing Recycled stern
73 74 75 76 77 78 80 81 82 83 84 85 86 87 88 89 90	Semi-fabricates, laminates, bar and tubes of steel Metallargic non-ferrous metal products Cast steel Fabricated metal products except machines and equipment Machines and equipment, including maintenance Household appliances Office equipment Electric machines and materials Electronic and communication equipment Medicial and optical equipment Medical and optical equipment Medical and optical equipment Trucks and busses Vehicle parts Other transport equipment Furniture and other manufacturing Recycled strap Electricity, gas, water, severage and drainage services	82 83 84 85 86 87 88 89 90 91 92 93 94 95 96 97 97 98 97 98 99 90 97	Pig iron and iron alloys Semi-fabricates, laminates, bar and tubes of steel Metallurgic non-ferrous metal products Cast steel Fabricated metal products except machines and equ Machines and equipment, including maintenance Office equipment Electric machines and materials Electronic and communication equipment Electronic and communication equipment Measure of the equipment Measure of the equipment Measure of the equipment Measure and other manufacturing Recycled script Electricity Gas, water, severage and drainage services
73 74 75 76 777 78 80 81 82 83 84 85 86 87 88 88 89 90	Semi-fabricates, laminates, bar and tubes of steel Metallurgic non-ferrous metal products Cast steel Fabricated metal products except machines and equipment Machines and equipment, including maintenance Household appliances Office equipment Electric machines and materials Electronic and communication equipment Medical and optical equipment Personare and light utility vejicles Webicle parts Fourther and other manufacturing Recycled scrap Electricing, gas, water, sewerage and drainage services	82 83 84 85 86 87 88 89 90 91 92 92 93 94 95 96 97 97 98 99 90 ■100	Pig iron and iron alloys Semi-fabricates, laminates, bar and tubes of steel Metallurgic non-ferrous metal products Cast steel Fabricated metal products except machines and equ Machines and equipment, including maintenance Household appliances Office equipment Electric machines and materials Electronic and communication equipment Medical and optical equipment Passenger and light utility vejciles Trucks and busses Vehicle parts Other transport equipment Furniture and other manufacturing Recycled scrap Electricity Gas, water, sewerage and drainage services Construction
73 74 75 76 777 78 80 81 82 83 84 85 86 87 88 88 89 90	Semi-fabricates, laminates, bar and tubes of steel Metallurgic non-ferrous metal products Cast steel Fabricated metal products except machines and equipment Machines and equipment, including maintenance Household appliances Office equipment Electric machines and materials Electronic and communication equipment Medicial and optical equipment Medical and optical equipment Medical and optical equipment Trucks and busses Vehicle parts Other transport equipment Furniture and other manufacturing Recycled strap Electricity, gas, water, sewerage and drainage services Construction Wholesule and retail trude	82 83 84 85 86 87 90 90 91 92 93 94 95 96 97 98 97 98 90 101 101	Pig iron and iron alloys Semi-fabricates, laminates, bar and tubes of steel Metallurgic non-ferrous metal products Cast steel Fabricated metal products except machines and equ Machines and equipment, including maintenance Office equipment Electric machines and materials Electronic and communication equipment Medical and optical equipment Medical and optical equipment Stacks and high utility vejciles Tracks and high utility vejciles Vehicle parts Vehicle parts Other transport equipment Furniture and other manufacturing Recycled scrap Electricity Gass, water, severage and drainage services Construction
73 74 75 76 777 78 80 81 82 83 84 85 86 87 88 88 89 90 91 92	Semi-fabricates, laminates, bar and tubes of steel Metallurgic non-ferrous metal products Cast steel Fabricated metal products except machines and equipment Machines and equipment, including maintenance Household appliances Office equipment Electric machines and materials Electronic and communication equipment Medical and optical equipment Personare and light utility vejicles Webicle parts Fourther and other manufacturing Recycled scrap Electricing, gas, water, sewerage and drainage services	82 83 84 85 86 87 88 89 90 92 93 94 95 96 97 97 98 99 90 101 102 103	Pig iron and iron alloys Semi-fabricates, laminates, bar and tubes of steel Metallurgic non-ferrous metal products Cast steel Rabricated metal products except machines and equ Machines and equipment, including maintenance Office equipment Electric machines and materials Electronic and communication equipment Medical and optical equipment Passenger and light utility vejicles Tracks and busses Vehicle parts Passengers and light utility vejicles Tracks and busses Vehicle parts Recycled drop Electricity Gas, water, severage and drainage services Construction Wholesale and retail track Freight transport car and track Freight transport train
73 74 75 76 777 78 80 81 82 83 84 85 86 87 88 88 89 90 91 92	Semi-fabricates, laminates, bar and tubes of steel Metallurgic non-ferrous metal products Cast steel Fabricated metal products except machines and equipment Machines and equipment, including maintenance Household appliances Office equipment Electric machines and materials Electronic and communication equipment Medicial and optical equipment Medical and optical equipment Medical and optical equipment Trucks and busses Vehicle parts Other transport equipment Furniture and other manufacturing Recycled strap Electricity, gas, water, sewerage and drainage services Construction Wholesule and retail trude	82 83 84 85 86 87 88 89 90 91 92 93 94 95 96 97 97 98 99 90 101 102 102	Pig iron and iron alloys Semi-fabricates, laminates, bar and tubes of steel Metallurgic non-ferrous metal products Cast steel Fabricated metal products except machines and equ Machines and equipment, including maintenance Office equipment Betteric machines and materials Electric machines and materials Electric machines and materials Electric machines and materials Medical and optical equipment Medical and optical equipment Medical and optical equipment Passenger and light utility vejicles Trucks and buses Vehicle parts Other transport equipment Furniture and other manufacturing Recycled strap Electricity Gass, water, severage and drainage services Construction Wholesale and retail trade Freight transport: train Energible transport train Energible transport train Energible transport train Electricity
73 74 75 76 77 78 80 81 82 83 84 85 86 87 88 89 90 90 91 92 93	Semi-fabricates, laminates, bar and tubes of steel Metallurgic non-forrous metal products Cast steel Fabricated metal products except machines and equipment Machines and equipment, including maintenance Household appliances Electrine machines and materials Electrine machines and materials Electrines and the manufacturing Medical and optical equipment Furniture and other manufacturing Recycled scrap Electricity, gas, water, severage and drainage services Electricity and retail trade Freight transport	82 83 84 85 866 87 88 88 90 91 92 93 93 94 95 96 97 97 98 99 90 101 102 103 102	Pig iron and iron alloys Semi-fabricates, laminates, bar and tubes of steel Metallurgic non-ferrous metal products Cast steel Fabricated metal products except machines and equ Machines and equipment, including maintenance Office equipment Electric machines and materials Electronic and communication equipment Medical and optical equipment Passenger and light utility vejicles Tracks and busses Vehicle parts Passengers and light utility vejicles Tracks and busses Vehicle parts Recycled stop Electricity Gas, water, severage and drainage services Construction Wholesale and retail track Freight transport train Freight transport. Ship
73 74 75 76 77 78 80 81 82 83 84 85 86 87 88 89 90 90 91 92 93	Semi-fabricates, laminates, bar and tubes of steel Metallurgic non-ferrous metal products Cast steel Fabricated metal products except machines and equipment Machines and equipment, including maintenance Household appliances Office equipment Electric machines and materials Electronic and communication equipment Medicial and optical equipment Medical and optical equipment Medical and optical equipment Trucks and busses Vehicle parts Other transport equipment Furniture and other manufacturing Recycled strap Electricity, gas, water, sewerage and drainage services Construction Wholesule and retail trude	82 83 84 85 866 87 88 89 90 91 92 93 94 95 96 97 97 98 99 90 101 102 103 100 101 102 103 104 105 107 107 107 107 107 107 107 107 107 107	Pig iron and iron alloys Semi-fabricates, laminates, bar and tubes of steel Metallurgic non-ferrous metal products Cast steel Fabricated metal products except machines and equi Machines and equipment, including maintenance Household appliances Office equipment Electric machines and materials Electronic and communication equipment Medical and optical equipment Passenger and light utility vejicles Tracks and busses Vehicle parts Purniture and other manufacturing Recycled scrap Electricity Electricity Electricity Helectricity Belevines Freight ransport car and tuck Freight transport train Freight transport. Ship Passenger transport: train Sussenser transport train Engister Starpsort train Sussenser transport train Passenger transport train
73 74 75 76 77 78 80 81 82 83 84 85 86 87 88 89 90 90 91 92 93	Semi-fabricates, laminates, bar and tubes of steel Metallurgic non-forrous metal products Cast steel Fabricated metal products except machines and equipment Machines and equipment, including maintenance Household appliances Electrine machines and materials Electrine machines and materials Electrines and the manufacturing Medical and optical equipment Furniture and other manufacturing Recycled scrap Electricity, gas, water, severage and drainage services Electricity and retail trade Freight transport	82 83 84 85 86 87 88 89 90 91 91 92 93 94 95 96 97 97 98 99 90 101 102 103 105 105 105 105 105 105 105 105 105 105	Pig iron and iron alloys Semi-fabricates, laminates, bar and tubes of steel Metallurgic non-ferrous metal products Cast steel Fabricated metal products except machines and equ Machines and equipment, including maintenance Office equipment Machines and equipment, including maintenance Office equipment Medical and optical equipment Medical and optical equipment Medical and optical equipment Trucks and buses Vehicle parts Other transport equipment Furniture and other manufacturing Recycled scrap Electricity Gas, water, severage and drainage services Construction Wholesale and retail trade Freight transport: car and truck Freight transport: Anylane Freight transport: Anylane
73 74 75 76 77 78 80 81 83 84 85 86 87 87 88 89 90 90 91 92 93	Semi-fabricates, laminates, bar and tubes of steel Metallurgic non-ferrous metal products Cast steel Fabricated metal products except machines and equipment Machines and equipment, including maintenance Household appliances Office equipment Electric machines and materials Electric machines and materials Electric machines and materials Electric machines and materials Medical and optical equipment Medical and optical equipment Medical and optical equipment Medical and optical equipment Furniture and obter manufacturing Recycled scrap Electricity, gas, water, sewerage and drainage services Construction Wholesale and retail trade Freight transport	82 83 84 85 86 87 88 89 90 91 91 92 93 94 95 96 97 97 98 99 90 101 102 103 105 105 105 105 105 105 105 105 105 105	Pig iron and iron alloys Semi-fabricates, laminates, bar and tubes of steel Metallurgic non-ferrous metal products Cast steel Fabricated metal products except machines and equ Machines and equipment, including maintenance Office equipment Machines and equipment, including maintenance Office equipment Medical and optical equipment Medical and optical equipment Medical and optical equipment Trucks and buses Vehicle parts Other transport equipment Furniture and other manufacturing Recycled scrap Electricity Gas, water, severage and drainage services Construction Wholesale and retail trade Freight transport: car and truck Freight transport: Anylane Freight transport: Anylane
73 74 74 75 76 76 77 78 80 81 82 83 84 84 85 88 86 87 88 89 90 91 92 93 93 94 94	Semi-fabricates, laminates, bar and tubes of steel Metallurgic non-ferrous metal products Cast steel Fabricated metal products except machines and equipment Machines and equipment, including maintenance Household appliances Office equipment Electric machines and materials Electric machines and materials Electric machines and materials Electric machines and materials Medical and optical equipment Medical and optical equipment Medical and optical equipment Medical stars Trucks and busses Vehicle parts Other transport equipment Electricity, gas, water, severage and drainage services Construction Wholesale and retail trade Freight transport Passenger transport Postal services	82 83 84 85 85 86 87 99 90 90 91 92 93 94 95 96 97 97 97 97 97 97 97 97 97 97 97 97 97	Pig iron and iron alloys Semi-fabricates, laminates, bar and tubes of steel Metallurgic non-ferrous metal products Cast steel Fabricated metal products except machines and equ Machines and equipment, including maintenance Household appliances Office equipment Electric machines and materials Electronic and communication equipment Medical and optical equipment Passenger and light utility vejicles Tracks and busses Vehicle parts Purniture and obter manufacturing Recycled scrap Electricity Electricity Medical and retail trade Freight transport car and track Freight transport train Freight transport train Freight transport train Passenger transport, train Passenger transport, train Passenger transport, train Passenger transport, train Passenger transport, straines Passenger transport, straines Passenger transport, Ship Passenger transport, Shipane Passenger transport, Shipane Pa
73 744 75 75 76 77 78 87 99 80 81 82 83 83 83 83 84 85 86 87 88 89 90 91 92 93 94 95 996	Semi-fabricates, laminates, bar and tubes of steel Metallurgic non-ferrous metal products Cast steel Fabricated metal products except machines and equipment Machines and equipment, including maintenance Household appliances Office equipment Electric machines and materials Electronic and communication equipment Medicial and optical equipment Trucks and busses Vehicle parts Other transport equipment Other transport equipment Other transport equipment Passenger transport Electricity, gas, valer, severage and drainage services Freight transport Passenger transport Passenger transport Postal services Information services Information services	82 83 84 85 85 86 87 88 89 90 91 92 93 94 95 96 97 97 98 99 90 100 101 1002 1002 1002 1002 1002	Pig iron and iron alloys Semi-fabricates, laminates, bar and tubes of steel Metallurgic non-ferrous metal products Cast steel Fabricated metal products except machines and equ Machines and equipment, including maintenance Office equipment Electric machines and materials Electronic and communication equipment Electronic and communication equipment Electronic and communication equipment Trucks and busies Vehicle parts Other transport equipment Furniture and other manufacturing Recycled scrap Electricity Gass, water, severage and drainage services Construction Wholesale and retail truck Freight transport: car and truck Freight transport: Ship Passenger transport: Kinj Passenger transport: Kinj Passenger transport: Kinj Passenger transport: Kinjane Rest of transport: Kinjane Rest of transport: Kinjane Passenger transport: Kinjane Rest of transport: Kinjane Passenger transport:
73 74 74 76 76 77 78 80 81 82 88 84 85 86 87 88 89 90 91 92 93 93 94 94	Semi-fabricates, laminates, bar and tubes of steel Metallurgic non-ferrous metal products Cast steel Fabricated metal products except machines and equipment Machines and equipment, including maintenance Household appliances Office equipment Electronics and communication Electronics and communication Electronics and communication passenger and light utility vejicles Trucks and busses Wehicle parts Other transport equipment Furniture and other manufacturing Recycled scrap Electricity, gas, water, sewerage and drainage services Construction Wholesale and retail trade Freight transport Postal services Finance and insurance Property services and hiring	82 83 84 85 85 86 87 99 90 90 91 92 93 94 95 96 97 97 98 99 90 101 102 103 102 103 103 104 105 104 105 106 107 107 107 107 107 107 107 107 107 107	Pig iron and iron alloys Semi-fabricates, laminates, bar and tubes of steel Metallurgic non-ferrous metal products Cast steel Fabricated metal products except machines and equ Machines and equipment, including maintenance Household appliances Office equipment Electric machines and materials Electronic and communication equipment Medical and optical equipment Passenger and light utility vejicles Tracks and busses Vehicle parts Purniture and obter manufacturing Recycled scrap Recycled scrap Recycle
73 74 75 766 777 78 83 84 84 85 86 85 86 87 87 87 87 99 90 91 92 93 93 94 94 95 966 99 99	Semi-fabricates, laminates, bar and tubes of steel Metallurgic non-ferrous metal products Cast steel Fabricated metal products except machines and equipment Machines and equipment, including maintenance Household appliances Office equipment Electronic and communication equipment Electronics and communication equipment Passenger and light utility vejicles Trucks and busses Under manufacturing Recycled scrap Electricity, gas, water, sewerage and drainage services Construction Wholesale and retail trade Freight transport Postal services Finance and instrance Finance and instrance Finance and metal Information services Finance and metal Informet on the services Finance and repair	82 83 84 85 86 87 90 90 92 92 92 93 94 94 94 94 95 96 96 96 96 97 98 99 90 00 010 100 100 100 100 100 100 10	Pig iron and iron alloys Semi-fabricates, laminates, bar and tubes of steel Metallurgic non-ferrous metal products Cast steel Fabricated metal products except machines and equ Machines and equipment, including maintenance Household appliances Office equipment Electric machines and materials Electronic and communication equipment Medical and optical equipment Passenger and light utility vejciles Trucks and busses Vehicle parts Prainfure and other manufacturing Recycled scrap Electricity Electricity Gas, water, severage and drainage services Construction Wholesale and retail trade Preight transport, train Preight transport, train Preight transport, train Preight transport, train Passenger transport, train Passenger transport, train Passenger transport, thin Passenger transport, Shor Passenger tarasport, Shor Passen
73 74 75 766 777 78 8 83 84 84 83 84 84 83 85 86 87 90 91 92 93 93 94 94 95 96 97 97 98 88 99 90 100	Semi-fabricates, laminates, bar and tubes of steel Metallurgic non-ferrous metal products Cast steel Fabricated metal products except machines and equipment Machines and equipment, including maintenance Household appliances Office equipment Electric machines and materials Electronic and communication equipment Medical and optical equipment Trucks and busses Vehicle parts Other transport equipment Furniture and other manufacturing Recycled strang Electricity, gas, water, severage and drainage services Construction Wholesale and retail trade Freight transport	82 83 84 85 86 87 88 89 90 91 92 93 94 95 96 97 97 98 99 99 90 101 102 103 102 103 104 102 103 104 105 104 105 104 105 105 105 105 105 105 105 105 105 105	Pig iron and iron alloys Semi-fabricates, laminates, bar and tubes of steel Metallurgic non-ferrous metal products Cast steel Fabricated metal products except machines and equ Machines and equipment, including maintenance Office equipment Electric machines and materials Electronic and communication equipment Electronic and communication equipment Massenger any pike quipment Massenger any pike quipment Tucks and busies Vehicle parts Other transport equipment Furniture and other manufacturing Recycled scrap Electricity Gas, water, sewerage and drainage services Construction Wholesale and retail trade Freight transport: car and truck Freight transport: fain Freight transport: fain Ressenger transport: fain Passenger transport: fain Passeng
73 74 75 766 777 78 83 83 84 85 86 87 88 88 89 90 91 92 93 93 94 94 95 96 677 97 98 89 99 90 1010102	Semi-fabricates, laminates, bar and tubes of steel Metallurgic non-ferrous metal products Cast steel Fabricated metal products except machines and equipment Machines and equipment, including maintenance Household applicances Office equipment Electronic and communication equipment Medeing and optical equipment Electronics and communication equipment Medeing and optical equipment Medeing and optical equipment Sector and busies United and the manufacturing Recycled scrap Electricity, gas, water, sewerage and drainage services Construction Wholesale and retail trade Freight transport Passenger transport Information services Finance and instrance Finance and instrance Finance and retail trade services Finance and repair Hotels and retainants Business services	\$25 8 8 8 8 8 8 8 8 8 8 8 8 8 8 8 8 8 8 8	Pig iron and iron alloys Semi-fabricates, laminates, bar and tubes of steel Metallurgic non-ferrous metal products Cast steel Fabricated metal products except machines and equ Machines and equipment, including maintenance Household appliances Disce expipment Buscher and products except machines and equ Machines and equipment, including maintenance Household appliances Medical and opplicate equipment Medical and opplicate equipment Furniture and other manufacturing Recycled scrap Electricity Gas, water, severage and drainage services Gas, and eratil ranke Freight transport, tarjulane Passenger transport, tarjulane Passenger transport, Ship Passenger
73 74 75 766 7777 78 80 81 81 83 84 85 86 877 90 91 922 93 93 94 94 95 96 977 97 98 99 90 100 101 102	Semi-fabricates, laminates, bar and tubes of steel Metallurgic non-ferrous metal products Cast steel Fabricated metal products except machines and equipment Machines and equipment, including maintenance Household applicances Office equipment Electronic and communication equipment Metdona and optical equipment Electronics and communication equipment Metdona and optical equipment Metdona and optical equipment Function and communication equipment Metdona and optical equipment Function and the manufacturing Recycled scrap Electricity, gas, water, sewarge and drainage services Construction Wholesale and retail trade Freight transport Passenger transport Postal services Enances and instrance Finance and instrance Finance and repair Hotels and retail trade Hotels and retainarts Business services Private health services	8 2 3 3 8 4 8 5 8 8 6 8 7 7 8 8 8 9 9 9 9 9 9 9 9 9 9 9 9 9 9	Pig iron and iron alloys Semi-fabricates, laminates, bar and tubes of steel Metallurgic non-ferrous metal products Cast steel Fabricated metal products except machines and equ Machines and equipment, including maintenance Olifice equipment Michices and promund in materials Electronic and communication equipment Medical and optical equipment Trucks and busses Vehicle parts Other transport equipment Furniture and other manufacturing Recycled scrap Electricity Gas, water, sewerage and drainage services Construction Electronic train trade Freight transport, train Freight transport, train Freight transport, train Freight transport, train Passenger transport, and truck Freight transport, approximation Freight transport, strain Freight transport, strain Freight transport, strain Passenger transport, strain Passenger transport, Ship Passenger tra
73 74 75 766 777 78 80 81 81 83 83 83 83 83 83 83 83 84 85 86 87 88 89 90 91 92 93 93 94 94 95 96 97 87 89 90 91 102 22 91 102 91 102 91 102 91 102 91 102 91 102 91 102 91 102 91 102 91 102 91 102 91 102 91 102 91 102 91 102 91 102 91 102 91 102 91 102 91 102 91 102 91 102 91 102 91 102 91 102 91 102 91 102 91 102 91 102 91 102 91 102 91 102 91 102 91 102 91 102 91 102 91 102 91 102 91 102 91 102 91 102 91 102 91 102 91 102 91 102 91 102 91 102 91 102 91 102 91 102 91 102 91 102 91 102 91 102 91 102 91 102 91 102 91 102 91 102 91 102 91 102 91 102 91 102 91 102 91 102 91 102 91 102 91 102 91 102 91 102 91 102 91 102 91 102 91 102 91 102 91 102 91 102 91 102 91 102 91 102 91 102 91 102 91 102 91 102 91 102 91 102 91 102 91 102 91 102 91 102 91 102 91 102 91 102 91 102 91 102 91 102 91 102 91 102 91 102 91 102 91 102 91 102 91 102 91 102 91 102 91 102 91 102 91 102 91 102 91 102 91 102 91 102 91 102 91 102 91 102 91 102 91 102 91 102 91 102 91 102 91 102 91 102 91 102 91 102 91 102 91 102 91 102 91 102 91 10 102 91 102 91 102 91 102 91 102 91 102 91 102 91 102 91 102 91 102 91 102 91 102 91 102 91 102 91 102 91 102 91 102 91 102 91 102 91 102 91 102 91 102 91 102 91 102 91 91 102 91 102 91 102 91 102 91 102 91 102 91 102 91 102 91 102 91 102 91 102 91 102 91 102 91 102 91 102 91 102 91 102 91 102 91 102 91 102 91 102 91 102 91 102 91 10 10 10 10 10 10 10 10 10 10 10 10 10	Semi-fabricates, laminates, bar and tubes of steel Metallurgic non-ferrous metal products Cast steel Fabricated metal products except machines and equipment Machines and equipment, including maintenance Household appliances Office equipment Electronic and communication equipment Medical and optical equipment Medical and optical equipment Medical and optical equipment Medical and optical equipment Medical starbusses Vehicle parts Functions and obter manufacturing Recycled scrap Electricity, gas, water, severage and drainage services Construction Wholesale and retail trade Freight transport Passenger and law, severage and drainage services Information services Finance and insurance Finance and insurance Finance and marance Finance and finance and	8 2 3 3 8 4 8 5 8 8 6 8 7 7 8 8 8 9 9 0 9 9 9 9 9 9 9 9 9 9 9 9 9 9	Pig iron and iron alloys Semi-fabricates, laminates, bar and tubes of steel Metallurgic non-ferrous metal products Cast steel Fabricated metal products except machines and equ Machines and equipment, including maintenance Office equipment Electric machines and materials Electronic and communication equipment Medical and optical equipment Other transport equipment Furniture and other manufacturing Recycled scrap Electricity Gas, water, sewerage and drainage services Construction Wholesale and retail trade Freight transport, car and truck Preight transport, taripane Freight transport, Ship Passenger transport, Ship Passenger transport, Ship Passenger transport, Ship Passenger transport, Ship Passenger transport, Ship Rest of ransport, Shorage and Postal services Information evicence Property services and hiring Imputed rett Maintenance and repair Hooles and retairants Business services Private checation Private health services Private checation Private health services
73374 755766 7777788 788 788 818 828 8384 855 8384 855 8384 855 8384 829 90 91 91 92 93 93 94 94 95 96 977 97988 991000 101011022	Semi-fabricates, laminates, bar and tubes of steel Metallurgic non-ferrous metal products Cast steel Fabricated metal products except machines and equipment Machines and equipment, including maintenance Household appliances Office equipment Electric michaines and materials Electronic and communication equipment Medical and optical equipment Electric metal optical equipment Medical and optical equipment Procks and high utility vejicles Trocks and high utility vejicles Procks and high utility vejicles Procks and high utility vejicles Coher transport equipment Furniture and obter manufacturing Recycled scrap Electricity, gas, water, sewerage and drainage services Construction Wholesale and retail trade Freight transport Passenger transport Postal aervices Information services Information services Property services and hiring Haptienes and repair Hotels and restaurants Business services Private hedth services Private education Private hedth services Personal services Personal services Personal services Personal services Personal services Personal services Personal services Personal services Personal services	\$2 \$2 \$3 \$3 \$4 \$4 \$5 \$6 \$6 \$7 \$8 \$8 \$9 90 90 91 91 92 93 93 94 94 95 95 96 66 97 77 99 99 90 90 91 91 92 93 94 94 95 95 96 66 97 99 99 90 90 90 91 91 92 91 93 93 94 94 95 95 96 66 97 91 97 91 99 90 90 90 91 91 92 91 90 90 91 91 91 91 91 91 91 91 91 91 91 91 91 91 91 91 9	Pig iron and iron alloys Somi-fabricates, laminates, bar and tubes of steel Metallurgic non-ferrous metal products Cast steel Fabricated metal products except machines and equ Machines and equipment, including maintenance Houschold appliances Office equipment Metales and an atterials Electronic and communication equipment Medical and optical equipment Medical and optical equipment Trucks and busses Vehicle parts Other transport equipment Furniture and other manufacturing Recycled scrap Electricity Gas, water, sewerage and drainage services Construction Wholesale and retail trade Weight angenetic and the services Construction Wholesale and retail trade Freight transport. Strip Passenger transport. Airplane Freight transport. Strip Passenger transport. Kippane Freight transport. Strip Passenger transport. Strip Passenger transport. Strip Passenger transport. Strip Passenger transport. Strip Rest of transport. Storage and Postal services Information services Frinance and insurance Property services and hiring Imputed retu Maints unace estaturation Business services Private health services Private health services Personal services Personal services
73374 755766 7777788 788 788 83838 844 855 83838 844 855 858 868 877 989 90 91 92 93 94 94 95 96 977 9798 999 900 9101 102 1033104 10551104 10551104 10551104 10551104 10551104 10551104 10551104 10551104 10551104 10551104 10551104 10551104 10551104 10551104 10551104 10551104 10551104 10551104 10551104 10551104 10551104 10551104 10551104 10551104 10551104 10551104 10551104 10551104 10551104 10551104 10551104 10551104 10551104 10551104 10551104 10551104 10551104 10551104 10551104 10551104 10551104 10551104 10551104 10551104 10551104 10551104 10551104 10551104 10551104 10551104 10551104 10551104 10551104 10551104 10551104 10551104 10551104 10551104 10551104 10551104 10551104 10551104 10551104 10551104 10551104 10551104 10551104 10551104 10551104 10551104 10551104 10551104 10551104 10551104 10551104 10551104 10551104 10551104 10551104 10551104 10551104 10551104 10551104 10551104 10551104 10551104 10551104 10551104 10551104 10551104 10551104 10551104 10551104 10551104 10551104 10551104 10551104 10551104 10551104 10551104 10551104 10551104 10551104 10551104 10551104 10551104 10551104 10551104 10551104 10551104 10551104 10551104 10551104 10551104 10551104 10551104 10551104 10551104 10551104 10551104 10551104 10551104 10551104 10551104 10551104 10551104 10551104 10551104 10551104 10551104 10551104 10551104 10551104 10551104 10551104 10551104 10551104 10551104 10551104 10551104 10551104 10551104 10551104 10551104 10551104 10551104 10551104 10551104 10551104 10551104 10551104 10551104 10551104 10551104 10551104 10551104 10551104 10551104 10551104 10551104 10551104 10551104 10551104 10551104 10551104 10551104 10551104 10551104 10551104 10551104 10551104 10551104 10551104 10551104 10551104 10551104 10551104 10551104 10551104 10551104 10551104 10551104 10551104 10551104 10551104 10551104 10551104 10551104 10551104 10551104 10551104 10551104 10551104 10551104 10551104 10551104 10551104 10551104 10551104 10551104 10551104 10551104 10551104 10551104 10551104 1055110000000000	Semi-fabricates, laminates, bar and tubes of steel Metallurgic non-ferrous metal products Cast steel Fabricated metal products except machines and equipment Machines and equipment, including maintenance Household appliances Office equipment Electronic and communication equipment Medical and optical equipment Medical and optical equipment Medical and optical equipment Medical and optical equipment Medical starbusses Vehicle parts Functions and obter manufacturing Recycled scrap Electricity, gas, water, severage and drainage services Construction Wholesale and retail trade Freight transport Passenger and law, severage and drainage services Information services Finance and insurance Finance and insurance Finance and marance Finance and finance and	8 2 3 3 8 4 8 5 8 8 6 8 7 7 8 8 8 7 7 8 8 8 7 7 8 8 8 7 7 8 8 8 7 7 8 7 9 7 9	Pig iron and iron alloys Semi-fabricates, laminates, bar and tubes of steel Metallurgic non-ferrous metal products Cast steel Fabricated metal products except machines and equ Machines and equipment, including maintenance Office equipment Electric machines and materials Electronic and communication equipment Medical and optical equipment Other transport equipment Furniture and other manufacturing Recycled scrap Electricity Gas, water, sewerage and drainage services Construction Wholesale and retail trade Freight transport, car and truck Preight transport, taripane Freight transport, Ship Passenger transport, Ship Passenger transport, Ship Passenger transport, Ship Passenger transport, Ship Passenger transport, Ship Rest of ransport, Shorage and Postal services Information evicence Property services and hiring Imputed rett Maintenance and repair Hooles and retairants Business services Private checation Private health services Private checation Private health services

Figure 5 - The dynamic of product changes from "mother-to-daughter" tables: the link between them